
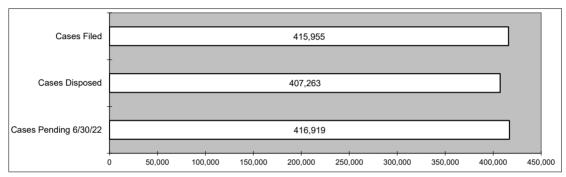
# Table 23 Circuit Court, FY 2022 Graphs Filed, Disposed and Pending Statewide Totals

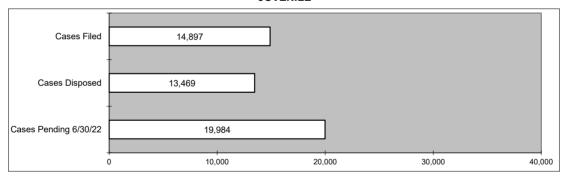
#### CIVIL



## **CRIMINAL**



## **JUVENILE**



#### **PROBATE**

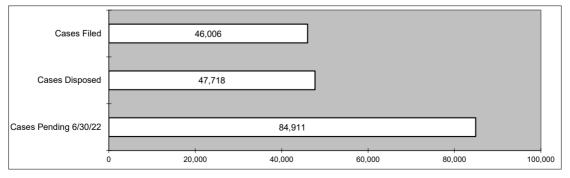


Table 24 Circuit Court, FY 2022 Cases Disposed by Manner of Disposition Statewide Totals

TYPE OF CASE	Manner of	Percent of Cases Disposed
Circuit Civil	Disposition	
	Change of Venue	4.3%
More than 1 out of every 2 Circuit	Bench Trial	14.2%
Civil cases was dismissed.	Dismissed	58.2%
	Jury Trial	0.5%
	Other Uncontested	8.1% 14.7%
Domestic Relations	Change of Venue	0.4%
Nearly 1 out of every 5 Domestic	Bench Trial	16.5%
Relations cases was disposed by court trial.	Dismissed	49.2%
Nearly 1 out of every 2 Domestic	Other	3.5%
Relations cases was dismissed.	Uncontested	30.4%
Associate Civil - Small Claims	Change of Venue	2.6%
More than 1 out of every 3	Bench Trial	5.0%
Associate Civil / Small Claims cases was dismissed.	Dismissed	40.5%
Nearly 1 out of every 2	Other	2.6%
Associate Civil / Small Claims cases was uncontested.	Uncontested	49.2%
Felony	Change of Venue	1.6%
Nearly 8 out of every 10 Felony cases	Bench Trial	0.3%
were disposed by guilty pleas.	Dismissed	16.8%
	Guilty Plea	76.3%
	Jury Trial	0.9%
	Other	4.1%
Associate Felony	Bound Over	71.2%
Nearly 3 out of every 4 Associate	Dismissed	19.3%
Felony cases were bound over.	Guilty Plea	7.2%
	Other	2.2%
Misdemeanor	Bench Trial	0.7%
More than 1 out of every 2	Dismissed	33.3%
Misdemeanor cases were disposed by guilty pleas.	Guilty Plea	65.1%
	Other	0.9%
Traffic, Ordinance & Municipal Certification/Trial De Novo	Bench Trial	0.3%
More than 3 out of every 4 Traffic, Ordinance and	Dismissed	9.7%
Municipal Certification / Trial De Novo cases were disposed	Guilty Plea	88.4%
by guilty pleas.	Other	1.6%