State of Missouri Office of State Courts Administrator

Reporting Period: January 1 – December 31, 2023

Treatment Courts Coordinating Commission

Treatment Court Program Status

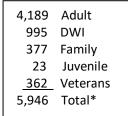
As of December 31, 2023, 44 judicial circuits had the following treatment court programs:

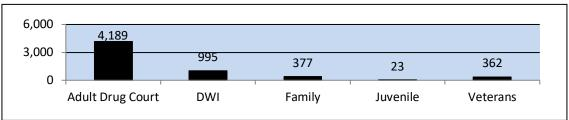
- 82 adult treatment courts serving 99 counties
- 4 juvenile treatment courts serving 5 counties
- 16 family treatment courts serving 24 counties
- 16 veteran's treatment courts serving 42 counties
- 25 designated DWI courts serving 34 counties

The commission provides funding to 133 of these programs in 43 judicial circuits.

Treatment Court Program Participants

During the 2023 reporting period, 5,946 individuals participated in a treatment court program.

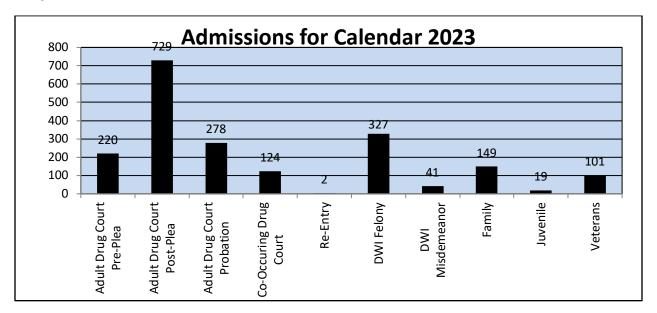




^{*}Unduplicated cases open for minimum of one day

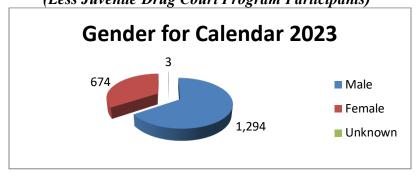
Treatment Court Program Participant Admissions by Case Type Category for Calendar Year-to-Date*

During the 2023 calendar year, there were 1,990 admissions to treatment court programs distributed across the following categories.



^{*}Unduplicated cases

Characteristics of Admitted Treatment Court Program Participants (Less Juvenile Drug Court Program Participants)*



Race/Ethnicity		Calendar 2023	Marital Status		Calendar 2023
Asian	9	1%	Divorced	307	16%
American Indian	2	0%	Legai Separation	80	4%
Black	315		Married	307	16%
Hispanic	26	1%	Single	1195	61%
White	1,610	82%	Widowed	47	2%
Unknown	9	0%	Unknown	35	1%
Total	1,971	100%	Total	1,971	100%

^{*}Unduplicated cases

In addition, for treatment court program participants admitted since the beginning of calendar year 2023:

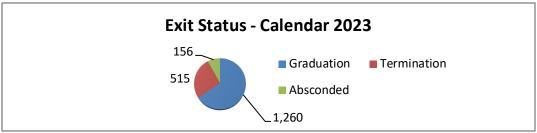
- The average age at admission was 38 years old.
- The age range at admission was 14 to 72 years old.

Treatment Court Program Exits by Exit Status

Treatment court program exists for the year-to-date reporting period includes all treatment court case type categories and are defined as Treatment Court Termination (DYTRP), Treatment Court Voluntary Withdrawal (DYVWD), and Treatment Court Graduation (DYGRA) docket code entries in JIS.

Number of Program Participant Exits by Status

* Current calendar year totals may not equal the current calendar year totals due to cases that were added after reports for the prior period were run.



As of December 31, 2023, there have been a total of 27,343 treatment court program graduates statewide.

A total of 1,300 babies have been born to female treatment court program participants. 1,175 were born drug free.

^{**}Percentages are rounded to the nearest whole number