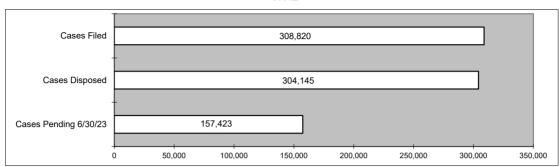
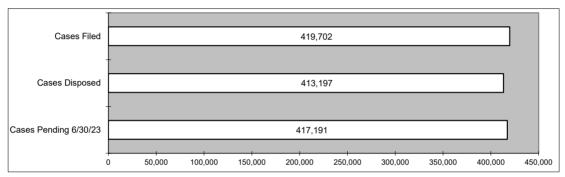
Table 23 Circuit Court, FY 2023 Graphs Filed, Disposed and Pending Statewide Totals

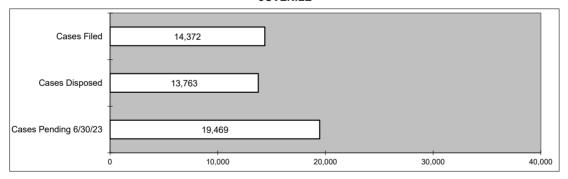
CIVIL



CRIMINAL



JUVENILE



PROBATE

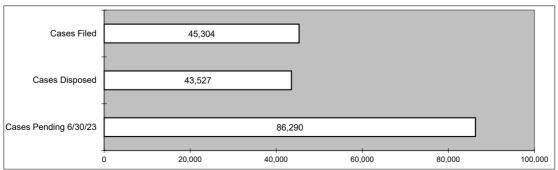


Table 24 Circuit Court, FY 2023 Cases Disposed by Manner of Disposition Statewide Totals

TYPE OF CASE	Manner of Disposition	Percent of Cases Disposed
Circuit Civil	Change of Venue	2.7%
More than 1 out of every 2 Circuit	Bench Trial	16.1%
Civil cases was dismissed.	Dismissed	60.1%
Civil cases was dismissed.	Jury Trial	0.6%
	Other	9.3%
	Uncontested	11.3%
Domestic Relations	Change of Venue	0.4%
Nearly 1 out of every 5 Domestic	Bench Trial	16.9%
Relations cases was disposed by court trial.	Dismissed	49.7%
Nearly 1 out of every 2 Domestic	Other	3.1%
Relations cases was dismissed.	Uncontested	29.9%
Associate Civil - Small Claims	Change of Venue	2.9%
More than 1 out of every 3	Bench Trial	4.6%
Associate Civil / Small Claims cases was dismissed.	Dismissed	39.4%
Nearly 1 out of every 2	Other	2.2%
Associate Civil / Small Claims cases was uncontested.	Uncontested	50.9%
Felony	Change of Venue	1.1%
Nearly 8 out of every 10 Felony cases	Bench Trial	0.3%
were disposed by guilty pleas.	Dismissed	17.7%
	Guilty Plea	75.8%
	Jury Trial	1.0%
	Other	4.1%
Associate Felony	Bound Over	71.5%
Nearly 3 out of every 4 Associate	Dismissed	19.6%
Felony cases were bound over.	Guilty Plea	6.7%
	Other	2.2%
Misdemeanor	Bench Trial	0.5%
More than 1 out of every 2	Dismissed	37.7%
Misdemeanor cases were disposed by guilty pleas.	Guilty Plea	60.9%
	Other	0.9%
Traffic, Ordinance & Municipal Certification/Trial De Novo	Bench Trial	0.2%
More than 3 out of every 4 Traffic, Ordinance and	Dismissed	8.6%
Municipal Certification / Trial De Novo cases were disposed	Guilty Plea	89.7%
by guilty pleas.	Other	1.5%